

Advanced SQL Injection

Presented By: Joe McCray

joe@learnsecurityonline.com

http://www.linkedin.com/in/joemccray



Agenda

Getting started

Background

Basic Attack Methods

SQL Injection In The Real World

Ugh...WTF????

Privilege Escalation

Filter & IDS Evasion

Javascript Validation

Serverside Filters

IDS Signatures

WAF Evasion



Assumptions...

I submitted a talk entitled "SQL Injection for Mere Mortals" and it didn't get accepted. Sorry – I am not covering the basics....

I am NOT going to teach you the basics of SQL

I am NOT going to teach you the basics of SQL Injection

Buy me rum and coke tonight, and I'll teach you anything I know about it later



3 Classes of SQLI

SQL Injection can be broken up into 3 classes

Inband - data is extracted using the same channel that is used to inject the SQL code. This is the most straightforward kind of attack, in which the retrieved data is presented directly in the application web page

Out-of-Band - data is retrieved using a different channel (e.g.: an email with the results of the query is generated and sent to the tester)

Inferential - there is no actual transfer of data, but the tester is able to reconstruct the information by sending particular requests and observing the resulting behaviour of the website/DB Server.



Inband:

Data is extracted using the same channel that is used to inject the SQL code.

This is the most straightforward kind of attack, in which the retrieved data is presented directly in the application web page

So this is our Error-Based, and Union-Based SQL Injections

http://[site]/page.asp?id=1 or 1=convert(int,(USER))--

Syntax error converting the nvarchar value '[j0e]' to a column of data type int.



Out-of-band:

Data is retrieved using a different channel (e.g.: an email with the results of the query is generated and sent to the tester).

This is another way of getting the data out of the server (such as http, or dns).

```
http://[site]/page.asp?id=1;declare @host varchar(800); select @host = name + '-' + master.sys.fn_varbintohexstr(password_hash) + '.2.pwn3dbyj0e.com' from sys.sql_logins; exec('xp_fileexist "\\' + @host + '\c$\boot.ini"');--
```



Inferential:

If the application returns an error message generated by an incorrect query, then it is easy to reconstruct the logic of the original query and therefore understand how to perform the injection correctly.

However, if the application hides the error details, then the tester must be able to reverse engineer the logic of the original query.

The latter case is known as "Blind SQL Injection".

http://[site]/page.asp?id=1;if+not(select+system_user)+<>+'sa'+waitfor+delay+'0:0:10'-Ask it if it's running as 'sa'



What About Tools????

Automated tools are a great way to identify SQLI......

Yeah they are.....just be conscious of the different SQL Injection Types....



SQL Vuln Scanners

So let's start with some tools you can use to identify SQLI as well as the type they generally identify.

mieliekoek.pl (error based)

wpoison (error based)

sqlmap (blind by default, and union if you specify)

wapiti (error based)

w3af (error, blind)

paros (error, blind)

sqid (error)

Joe, I am sick of this sh*t what the heck to you mean by error based, blind and union?



SQL Injection Types

Error-Based SQL Injection
Union-Based SQL Injection
Blind SQL Injection

Error:

Asking the DB a question that will cause an error, and gleening information from the error.

Union:

The SQL UNION is used to combine the results of two or more SELECT SQL statements into a single result. Really useful for SQL Injection:)

Blind:

Asking the DB a true/false question and using whether valid page returned or not, or by using the time it took for your valid page to return as the answer to the question.



My Methodology

How I test for SQL Injection

Identify

* Identify The Injection

* Determine Injection Type

Attack

* Error-Based SQL Injection

* Union-Based SQL Injection

* Blind SQL Injection

(Tool or Manual)

(Integer or String)

(Easiest)

(Great for data extraction)

(Worst case....last resort)



Why Focus On Manual Testing

Now that you understand that there are 3 primary types of SQL Injection....

- Can you understand why being able to test for SQLI manually is important?
- SQL Injection Scanners will generally look for 1 type of injection.....
 - The scanner may tell you the site isn't vulnerable when it really is.



Determine the Injection Type

Is it integer or string based?

Integer Injection:

http://[site]/page.asp?id=1 having 1=1--

Column '[COLUMN NAME]' is invalid in the select list because it is not contained in an aggregate function and there is no GROUP BY clause.

String Injection:

http://[site]/page.asp?id=x' having 1=1--

Column '[COLUMN NAME]' is invalid in the select list because it is not contained in an aggregate function and there is no GROUP BY clause.

Determining this is what determines if you need a 'or not.



Let's start with MS-SQL syntax

I would say that MS-SQL Injection is probably the most fun;)

There is always the possibility of getting access to a stored procedure like xp_cmdshell

.....muahahahahahahahaha

We'll spend a little bit of time on MySQL, and not too much time on Oracle as its injection syntax is fairly similar to MS-SQL. But primarily for the sake of time we'll focus on MS-SQL.



Error-Based SQL Injection Syntax for extracting the USER

http://[site]/page.asp?id=1 or 1=convert(int,(USER))--

Syntax error converting the nvarchar value '[DB USER]' to a column of data type int.

Grab the database user with USER
Grab the database name with DB_NAME
Grab the servername with @@servername
Grab the Windows/OS version with @@version



http://[site]/page.asp?id=1 UNION SELECT ALL 1--

All queries in an SQL statement containing a UNION operator must have an equal number of expressions in their target lists.

http://[site]/page.asp?id=1 UNION SELECT ALL 1,2--

All queries in an SQL statement containing a UNION operator must have an equal number of expressions in their target lists.

http://[site]/page.asp?id=1 UNION SELECT ALL 1,2,3--

All queries in an SQL statement containing a UNION operator must have an equal number of expressions in their target lists.

http://[site]/page.asp?id=1 UNION SELECT ALL 1,2,3,4--

NO ERROR

http://[site]/page.asp?id=null UNION SELECT ALL 1,USER,3,4--



3 - Total Characters

http://[site]/page.asp?id=1; IF (LEN(USER)=1) WAITFOR DELAY '00:00:10'--Valid page returns immediately

http://[site]/page.asp?id=1; IF (LEN(USER)=2) WAITFOR DELAY '00:00:10'--Valid page returns immediately

http://[site]/page.asp?id=1; IF (LEN(USER)=3) WAITFOR DELAY '00:00:10'--Valid page returns after 10 second delay



Dec	Hex	Char	Dec	Hex	Char	Dec	Hex	Char	Dec	Hex	Char	
0	00	Null	32	20	Space	64	40	0	96	60	`	
1	01	Start of heading	33	21	!	65	41	A	97	61	a	
2	02	Start of text	34	22	**	66	42	В	98	62	b	
3	03	End of text	35	23	#	67	43	С	99	63	c	
4	04	End of transmit	36	24	Ş	68	44	D	100	64	d	
5	05	Enquiry	37	25	*	69	45	E	101	65	e	
6	06	Acknowledge	38	26	٤	70	46	F	102	66	f	
7	07	Audible bell	39	27	1	71	47	G	103	67	g	
8	08	Backspace	40	28	(72	48	Н	104	68	h	
9	09	Horizontal tab	41	29)	73	49	I	105	69	i	
10	OA	Line feed	42	2A	*	74	4A	J	106	6A	j	
11	OB	Vertical tab	43	2B	+	75	4B	K	107	6B	k	
12	OC.	Form feed	44	2C	,	76	4C	L	108	6C	1	
13	OD	Carriage return	45	2 D	_	77	4D	M	109	6D	m	
14	OE	Shift out	46	2 E		78	4E	N	110	6E	n	
15	OF	Shift in	47	2 F	/	79	4F	0	111	6F	0	
16	10	Data link escape	48	30	o	80	50	P	112	70	p	
17	11	Device control 1	49	31	1	81	51	Q	113	71	a	
18	12	Device control 2	50	32	2	82	52	R	114	72	r	
19	13	Device control 3	51	33	3	83	53	ន	115	73	8	
20	14	Device control 4	52	34	4	84	54	Т	116	74	t	
21	15	Neg. acknowledge	53	35	5	85	55	U	117	75	u	
22	16	Synchronous idle	54	36	6	86	56	V	118	76	v	
23	17	End trans, block	55	37	7	87	57	ឃ	119	77	w	
24	18	Cancel	56	38	8	88	58	X	120	78	×	
25	19	End of medium	57	39	9	89	59	Y	121	79	У	
26	1A	Substitution	58	ЗА	:	90	5A	Z	122	7A	z	
27	1B	Escape	59	3B	;	91	5B	[123	7B	{	
28	1C	File separator	60	3 C	<	92	5C	١	124	7C	l .	
29	1D	Group separator	61	ЗD	=	93	5D]	125	7D	}	
30	1E	Record separator	62	ЗЕ	>	94	5E	^	126	7E	~	
31	1F	Unit separator	63	ЗБ	?	95	5F		127	7F		



D - 1st Character

http://[site]/page.asp?id=1; IF (ASCII(lower(substring((USER),1,1)))>97) WAITFOR DELAY '00:00:10' Valid page returns immediately

http://[site]/page.asp?id=1; IF (ASCII(lower(substring((USER),1,1)))=100) WAITFOR DELAY '00:00:10'-Valid page returns after 10 second delay



B - 2nd Character

http://[site]/page.asp?id=1; IF (ASCII(lower(substring((USER),2,1)))>97) WAITFOR DELAY '00:00:10'--Valid page returns immediately

http://[site]/page.asp?id=1; IF (ASCII(lower(substring((USER),2,1)))=98) WAITFOR DELAY '00:00:10'-- (+10 seconds) Valid page returns after 10 second delay



O - 3rd Character

http://[site]/page.asp?id=1; IF (ASCII(lower(substring((USER),3,1)))>97) WAITFOR DELAY '00:00:10'--Valid page returns immediately

....and so on

Database User = DBO



Let's move on to MySQL syntax

With MySQL you really only have:

- * Union-Based
- * Blind



MySQL

With MySQL you will typically use union or true/false blind SQL Injection so you really need to know a lot about the DB you are attacking such as:

- * number of columns
- * column names
- * path to website

So you will need to enumerate this information first.

The UNION operator is used to combine the result-set of two or more SELECT statements. Notice that each SELECT statement within the UNION must have the same number of columns. The columns must also have similar data types. Also, the columns in each SELECT statement must be in the same order.



Column number enumeration

http://[site]/page.php?id=1 order by 10/* <-- gives Unknown column '10' in 'order clause'

http://[site]/page.php?id=1 order by 5/* <-- gives a valid page

http://[site]/page.php?id=1 order by 6/* <-- gives Unknown column '6' in 'order clause'

So now we know there are 5 columns.

By the way you can do this with MSSQL as well.



Building the union

http://[site]/page.php?id=1 union all select 1,2,3,4,5/* <-- gives a valid page

Change the first part of the query to a null or negative value so we can see what field will echo data back to us.

http://[site]/page.php?id=-1 union all select 1,2,3,4,5/* <-- gives a valid page but with the number 2, and 3 on it

or

http://[site]/page.php?id=null union all select 1,2,3,4,5/* <-- gives a valid page but with the number 2, and 3 on it

Now we know that column numbers 2 and 3 will echo data back to us.



Building the union

http://[site]/page.php?id=null union all select 1,2,3,4,5,6,7/*

Home	Customers	Solutions	Industries	
Request A Demo				
	6			
	3			

http://[site]/page.php?id=null union all select 1,2,user(),4,5,@@version,7/*

Home	Customers	Solutions	Industries			
Request A Demo						
5.0.45						
	wsusr@l	ocalhost				



Information Gathering

```
http://[site]/page.php?id=null union all select 1,user(),3,4,5/*
```

http://[site]/page.php?id=null union all select 1,2,database(),4,5/*

http://[site]/page.php?id=null union all select 1,@@version,@@datadir,4,5/*

Grab the database user with user()

Grab the database name with database()

Grab the database version with @@version

Grab the database data directory with @@datadir



Error-Based SQL Injection

http://[site]/page.asp?id=2 or 1 in (select @@version)--Obtaining the version of the OS

http://[site]/page.asp?id=2 or 1 in (select @@servername)--Obtaining the hostname of the server

http://[site]/page.asp?id=2 or 1 in (select user)-Obtaining the user

http://[site]/page.asp?id=2 or 1 in (select db_name(N))-Obtaining the database name(s). N = start with 0 and keep incrementing



Union-Based SQL Injection

http://[site]/page.asp?id=1 UNION SELECT ALL 1--

All queries in an SQL statement containing a UNION operator must have an equal number of expressions in their target lists.

http://[site]/page.asp?id=1 UNION SELECT ALL 1,2--

http://[site]/page.asp?id=1 UNION SELECT ALL 1,2,3--

http://[site]/page.asp?id=1 UNION SELECT ALL 1,2,3,4--

NO ERROR

You should receive the error with each request, errors not shown to make room for the slide



Union-Based SQL Injection Cont. (1)

http://[site]/page.asp?id=-1 UNION SELECT ALL 1,2,3,4--

http://[site]/page.asp?id=null UNION SELECT ALL 1,2,3,4--

Look for 1 or even a few numbers to display on the page These numbers that are displayed on the page are the column numbers you can use for extracting date. Let's say that we see columns 2, and 3 displayed on the screen.

http://[site]/page.asp?id=-1 UNION SELECT ALL 1,user(),3,4--

http://[site]/page.asp?id=null UNION SELECT ALL 1,2,@@version,4--



True-False Blind SQL Injection

http://www.site.com/page.php?id=66 AND 1=1	Valid Page
http://www.site.com/page.php?id=66 AND 1=2	Error Page
http://www.site.com/page.php?id=66 AND ORD(MID((VERSION()), 1, 1)) > 51	3
http://www.site.com/page.php?id=66 AND ORD(MID((VERSION()), 1, 1)) > 53	5
http://www.site.com/page.php?id=66 AND ORD(MID((VERSION()), 1, 1)) > 52	4
http://www.site.com/page.php?id=66 AND ORD(MID((VERSION()), 2, 1)) > 43	+
http://www.site.com/page.php?id=66 AND ORD(MID((VERSION()), 2, 1)) > 45	-
http://www.site.com/page.php?id=66 AND ORD(MID((VERSION()), 2, 1)) > 46	•
http://www.site.com/page.php?id=66 AND ORD(MID((VERSION()), 3, 1)) > 51	3
http://www.site.com/page.php?id=66 AND ORD(MID((VERSION()), 3, 1)) > 49	1
http://www.site.com/page.php?id=66 AND ORD(MID((VERSION()), 3, 1)) > 48	0

MID() Extract characters from a text field

retrieved version: 5.0.45



Time-Based Blind SQL Injection

```
http://[site]/page.asp?id=1;waitfor+delay+'0:0:5';--
See if it takes 5 seconds to return the page. If it does, then you can ask it questions.
```

```
http://[site]/page.asp?id=1;if+not(substring((select+@@version),%,1)+<>+5)+waitfor +delay+'0:0:5';--
Ask it if he is running SQL Server 2000
```

http://[site]/page.asp?id=1;if+not(select+system_user)+<>+'sa'+waitfor+delay+'0:0:5'--Ask it if it's running as 'sa'

http://[site]/page.asp?id=1;if+is_srvrolemember('sysadmin')+>+0+waitfor+delay+'0:0:5';--Ask it if the current user a member of the sysadmin group



SQL Injection In the Real World

In the real world exploiting SQL Injection can be difficult. More and more complex dynamic queries are being passed to backend DBs. Also, more and more people know not to run a database as 'sa', and they know to remove the xp_ stored procedures.

It's time to up your game.

- * Ugh...wtf
- * Privilege Escalation
- * Re-Enabling stored procedures
- * Obtaining an interactive command-shell



SQL Injection In the Real World

You know I always trip out on the fact that IiI john is a millionaire and only has a vocabulary of "YEAAAHHHHH", and "WUUUUHAAAATTTT".

Here I am hacking into companies and I'm not even close. What am I doing wrong?

Maybe

I should trade in the shirt, tie, slacks, laptop for a mouth full of gold teeth, dreadlocks,

baggy pants, 40 oz, and a phat blunt!!!!!

meh..nah...I love hacking too much...YEAAAAAHHHHH



UGGGGHHH.....WTF??? (1)

http://www.http://www.liljon.com/liljon.asp?lil='

Gives the error:

Microsoft OLE DB Provider for SQL Server error '80040e14'

http://www.liljon.com/liljon.asp?lil=71%20or%201=convert(int,(USER))--

Gives the error:

Microsoft OLE DB Provider for SQL Server error '80040e14'

Incorrect syntax near ')'.

Hmm....ok, so it doesn't like that right paren so let's add one more to the end of our query.

http://www.liljon.com/liljon.asp?lil=71%20or%201=convert(int,(USER)))--

Gives the error:

Microsoft OLE DB Provider for SQL Server error '80040e07'

Conversion failed when converting the nvarchar value 'liljon' to data type int.

Now we know every injection from here on out will require the additional right paren....

@@servername()), @@version()), db_name()), etc....



UGGGGHHH.....WTF??? (1) Cont.

http://www.liljon.com/liljon.asp?lil=71%20or%201=convert(int,(DB_NAME())))-

Gives the error:

Conversion failed when converting the nvarchar value 'yeaaaaaah' to data type int.

http://www.liljon.com/liljon.asp?lil=71%20or%201=convert(int,(@@VERSION)))-

Gives the error:

Conversion failed when converting the nvarchar value 'Microsoft SQL Server 2005 - 9.00.3054.00 (Intel X86) Mar 23 2007 16:28:52 Copyright (c) 1988-2005 Microsoft Corporation Workgroup Edition on Windows NT 5.2 (Build 3790: Service Pack 2) ' to data type int.

The database has been enumerated...WUUUUHAATTTTT

The database has been enumerated...WUUUUHAATTTTT

The database has been enumerated...WUUUUHAATTTTT

Liljohn - Shut the f*ck up....OOKAYYY!!!!!!!!!!!!



UGGGGHHH.....WTF??? (2)

http://www.site.com/page.php?id=5%20UNION%20ALL%20SELECT%201--http://www.site.com/page.php?id=5%20UNION%20ALL%20SELECT%201,2--

Received error: The text, ntext, or image data type cannot be selected as DISTINCT.

http://www.site.com/page.php?id=5%20UNION%20ALL%20SELECT%201,2,convert(text,'HELLO')--http://www.site.com/page.php?id=5%20UNION%20ALL%20SELECT%201,2,convert(text,'HELLO'),4,5--http://www.site.com/page.php?id=5%20UNION%20ALL%20SELECT%201,2,convert(text,'HELLO'),4,5,6--http://www.site.com/page.php?id=5%20UNION%20ALL%20SELECT%201,2,convert(text,'HELLO'),4,5,6,7--http://www.site.com/page.php?id=5%20UNION%20ALL%20SELECT%201,2,convert(text,'HELLO'),4,5,6,7,8--http://www.site.com/page.php?id=5%20UNION%20ALL%20SELECT%201,2,convert(text,'HELLO'),4,5,6,7,8--http://www.site.com/page.php?id=5%20UNION%20ALL%20SELECT%201,2,convert(text,'HELLO'),4,5,6,7,8,9--http://www.site.com/page.php?id=5%20UNION%20ALL%20SELECT%201,2,convert(text,'HELLO'),4,5,6,7,8,9--

Received error: Operand type clash: text is incompatible with int

http://www.site.com/page.php?id=5%20UNION%20ALL%20SELECT%201,2,convert(text,'HELLO'),4,5,6,7,8,null--

Tips:

- 1. Always use UNION with ALL because of image similiar non-distinct field types. By default union tries to get records with distinct.
- 2. Use NULL in UNION injections for most data type instead of trying to guess string, date, integer



Step 1: Brute-Force the 'sa' password

```
http://[site]/page.asp?id=1;select * from OPENROWSET('SQLOLEDB',";'sa';'JOE','waitfor delay "0:0:50";select 1;');&a=1
```

http://[site]/page.asp?id=1;select * from OPENROWSET('SQLOLEDB',";'sa';'joe','waitfor delay "0:0:50";select 1;');&a=1

http://[site]/page.asp?id=1;select * from OPENROWSET('SQLOLEDB',";'sa';'j0e','waitfor delay "0:0:50";select 1;');&a=1

Key point to remember is that we used time-based blind sqli to enumerate the sa account password length. This is a great aid in bruteforcing.



Step 2: Add current user to admin group

http://[site]/page.asp?id=1;select * from OPENROWSET('SQLOLEDB',";'sa';'j0e','exec master..sp_addsrvrolemember "sa","sysadmin";select 1');&a=1

Key point to remember is that we used time-based blind sqli to enumerate the sa account password length. This is a great aid in bruteforcing.



Step 3: Recreate the xp_cmdshell stored procedure

MSSQL Server 2000

http://[site]/page.asp?id=1;select * from OPENROWSET('SQLOLEDB',";'sa';'j0e','select 1;exec master..sp_dropextendedproc "xp_cmdshell";')&a=1

http://[site]/page.asp?id=1;select * from OPENROWSET('SQLOLEDB',";'sa';'j0e','select 1;DECLARE @result int,@OLEResult int,@RunResult int,@ShellID int EXECUTE @OLEResult=sp_OACreate "WScript.Shell",@ShellID OUT IF @OLEResult<>0 SELECT @result=@OLEResult IF @OLEResult<>0 RAISERROR("CreateObject %0X", 14,1,@OLEResult) EXECUTE @OLEResult=sp_OAMethod @ShellID,"Run",Null,"ping -n 8 127.0.0.1",0,1IF @OLEResult<>0 SELECT @result=@OLEResult IF @OLEResult<>0 RAISERROR ("Run %0X",14,1,@OLEResult) EXECUTE @OLEResult=sp_OADestroy @ShellID');&a=1

Remember to correctly identify the backend version as this step because MS SQL 2000 handle this differently than MS SQL 2005



Step 3: Recreate the xp_cmdshell stored procedure (What's really going on?)

select * from OPENROWSET('SQLOLEDB',";'sa';'j0e','select 1;

DECLARE @result int,@OLEResult int,@RunResult int,@ShellID int

EXECUTE @OLEResult=sp_OACreate "WScript.Shell", @ShellID OUT IF @OLEResult<>0

SELECT @result=@OLEResult IF @OLEResult<>0 RAISERROR("CreateObject%0X",14,1,@OLEResult)

EXECUTE @OLEResult=sp_OAMethod @ShellID,"Run",Null,"ping -n 8 127.0.0.1",0,1IF @OLEResult<>0

SELECT @result=@OLEResult IF @OLEResult<>0

RAISERROR ("Run %0X",14,1,@OLEResult) EXECUTE @OLEResult=sp_OADestroy @ShellID');&a=1



Step 3: Recreate the xp_cmdshell stored procedure

MSSQL Server 2005 (re-enabling xp_cmdshell)
http://[site]/page.asp?id=1;select * from OPENROWSET('SQLOLEDB',";'sa';'j0e','select
1;exec master..sp_configure "show advanced options",1;reconfigure;exec
master..sp_configure "xp_cmdshell",1;reconfigure')&a=1

http://[site]/page.asp?id=1;exec master..sp_configure 'show advanced options', 1;reconfigure;exec master..sp_configure 'ole automation procedures',1;reconfigure;&a=1



Filter Evasion

I know that people often think this stuff is very black and white, cut and dry - but the simple truth with sql injection is sometimes you just have a gut feeling that you are looking at a vulnerable page.

You've tried a bunch of things but for some reason nothing seems to be working. You may be facing some sort of filtering. Maybe the developer has attempted to stop sql injection by only allowing alphanumeric characters as input.



Client-Side Filtering

The first thing that we want to do is determine if the filtering is client-side (ex: being done with javascript).

View source code and look for any parameters being passed to the website that may be filtered with javascript/vbscript and remove them

- Save the page locally and remove offending javascript/vbscript

or

- Use a local proxy (ex: Paros, Webscarab, Burp Suite)



Restrictive Blacklist

Server-side Alphanumeric Filter

http://[site]/page.asp?id=2 or 1 like 1

Here we are doing an "or true," although this time we are using the "like" comparison instead of the "=" sign. We can use this same technique for the other variants such as "and 1 like 1" or "and 1 like 2"

http://[site]/page.asp?id=2 and 1 like 1 http://[site]/page.asp?id=2 and 1 like 2



Signature Based IDS

The key to IDS/IPS evasion is knowing that there is one in place.

With an IPS you can use something like Active Filter Detection or you can try something REALLY noisy from another IP address to see if your IP gets blocked.

Depending of the scope of your engagement you may or may not really be able to identify when an IDS is in use because it's passive in nature.

I've honestly found this side of the house to be more proof-of-concept, and just having fun as opposed to something I've actually needed on assessments.



Dec	Hex	Char	Dec	Hex	Char	Dec	Hex	Char	Dec	Hex	Char	
0	00	Null	32	20	Space	64	40	0	96	60	`	
1	01	Start of heading	33	21	!	65	41	A	97	61	a	
2	02	Start of text	34	22	**	66	42	В	98	62	b	
3	03	End of text	35	23	#	67	43	С	99	63	c	
4	04	End of transmit	36	24	Ş	68	44	D	100	64	d	
5	05	Enquiry	37	25	*	69	45	E	101	65	e	
6	06	Acknowledge	38	26	٤	70	46	F	102	66	f	
7	07	Audible bell	39	27	1	71	47	G	103	67	g	
8	08	Backspace	40	28	(72	48	Н	104	68	h	
9	09	Horizontal tab	41	29)	73	49	I	105	69	i	
10	OA	Line feed	42	2A	*	74	4A	J	106	6A	j	
11	OB	Vertical tab	43	2B	+	75	4B	K	107	6B	k	
12	OC.	Form feed	44	2C	,	76	4C	L	108	6C	1	
13	OD	Carriage return	45	2 D	_	77	4D	M	109	6D	m	
14	OE	Shift out	46	2 E		78	4E	N	110	6E	n	
15	OF	Shift in	47	2 F	/	79	4F	0	111	6F	0	
16	10	Data link escape	48	30	o	80	50	P	112	70	p	
17	11	Device control 1	49	31	1	81	51	Q	113	71	a	
18	12	Device control 2	50	32	2	82	52	R	114	72	r	
19	13	Device control 3	51	33	3	83	53	ន	115	73	s	
20	14	Device control 4	52	34	4	84	54	Т	116	74	t	
21	15	Neg. acknowledge	53	35	5	85	55	U	117	75	u	
22	16	Synchronous idle	54	36	6	86	56	V	118	76	v	
23	17	End trans, block	55	37	7	87	57	ឃ	119	77	w	
24	18	Cancel	56	38	8	88	58	X	120	78	×	
25	19	End of medium	57	39	9	89	59	Y	121	79	У	
26	1A	Substitution	58	ЗА	:	90	5A	Z	122	7A	z	
27	1B	Escape	59	3B	;	91	5B	[123	7B	{	
28	1C	File separator	60	3 C	<	92	5C	١	124	7C	l .	
29	1D	Group separator	61	ЗD	=	93	5D]	125	7D	}	
30	1E	Record separator	62	ЗЕ	>	94	5E	^	126	7E	~	
31	1F	Unit separator	63	3 F	?	95	5F		127	7F		



Signature Based IDS (1)

```
Signature 1 alert tcp any any -> $HTTP_SERVERS $HTTP_PORTS (msg: "SQL Injection attempt"; flow: to_server, established; content: "' or 1=1 --"; nocase; sid: 1; rev:1;)
```

Bypass Techniques:

```
http://[site]/page.asp?id=2 or 2=2--
http://[site]/page.asp?id=2 or 1<2--
http://[site]/page.asp?id=2 or 1 like 1--
http://[site]/page.asp?id=2 /**/or /**/2/**/=/**/2--
....c'mon everyone name some more
```

Signature Negatives

- Having the ' in the signature will cause you to miss attacks that don't utilize the '
- 1=1 is not the only way to create a query that returns "true" (ex: 2=2, 1<2, etc) If this signature is so easily bypassed, what is it actually good for?

Answer:

It's great for automated tools and kiddies



Signature Based IDS (My Opinion)





Signature Based IDS (2)

alert tcp any any -> \$HTTP SERVERS \$HTTP PORTS (msg: "SQL Injection attempt";

```
flow: to_server, established; pcre: "/(and|or) 1=1 (\-\-|V\*|\#)/i"; sid: 1; rev:2;)
```

Bypass Techniques: http://[site]/page.asp?id=2 or 2=2%2D%2D

http://[site]/page.asp?id=2 or 1<2%2D%2D

http://[site]/page.asp?id=2 or 1 like 1%2D%2D

http://[site]/page.asp?id=2 /**/or /**/2/**/=/**/2%2D%2D

....c'mon everyone name some more

Signature Negatives

Signature 2

- 1=1 is not the only way to create a query that returns "true" (ex: 2=2, 1<2, etc)
- Comments like pretty much anything else can be represented in other encoding type (ex: (%2D%2D = --)
- It is possible to attack an sql injection vulnerability without using comments If this signature is so easily bypassed, what is it actually good for?

Answer:

Again, it's great for automated tools and kiddies



Signature Based IDS (3-5)

```
Signature 3-5
```

```
alert tcp any any -> $HTTP_SERVERS $HTTP_PORTS (msg: "SQL Injection SELECT statement"; flow: to_server, established; pcre:"/select.*from.*(\-\-|\/\*|\/#)/i"; sid: 2; rev: 1;)
```

```
alert tcp any any -> $HTTP_SERVERS $HTTP_PORTS (msg: "SQL Injection UNION statement"; flow: to_server, established; pcre:"/union.*(\-\-|\/\*|\#)/i"; sid: 3; rev: 1;)
```

Bypass Techniques:

http://[site]/page.asp?id=2 or 2 in (%73%65%6C%65%63%74%20%75%73%65%72)%2D%2D http://[site]/page.asp?id=2 or 2 in (select user)--

http://[site]/page.asp?id=-2 %55%4E%49%4F%4E%20%41%4C%4C%20%73%65%6C%65%63%74%201,2,3,(%73%65%6C %65%63%74%20%75%73%65%72),5,6,7%2D%2D

http://[site]/page.asp?id=-2 UNION ALL select 1,2,3,(select user),5,6,7-....c'mon everyone name some more

Signature Negatives

- Although sigs 3-5 are much better, they don't consider the attacker may use different encoding types such as hex



Signature Based IDS (6-7)

Signature 6

alert tcp any any -> \$HTTP_SERVERS \$HTTP_PORTS (msg: "SQL Injection SELECT statement"; flow: to_server, established; pcre:"/(s|%73)(e|%65)(I|%6C)(e|%65)(c|%63)(t|%74).*(f|%66)(r|%72)(o|%6F)(m|%6D).*(\-\-*)/i"; sid: 2; rev2;)

Signature 7

alert tcp any any -> \$HTTP_SERVERS \$HTTP_PORTS (msg: "SQL Injection SELECT statement"; flow: to_server, established; pcre:"/(s|%73|%53)(e|%65|%45)(I|%6C|%4C)(e|%65|%45)(c|%63|%43)(t|%74|%45).*(f|%66|%46)(r|%72|%52)(o|%6F|%4F)(m|%6D|%4D).*(\-\-\V*\\#)/i"; sid: 2; rev: 3;)

At least signature 7 takes into account case sensitivity with hex encoding.

But.....

There are always other encoding types that the attacker can use...



Signature Based IDS

The real trick for each of these techniques is to understand that this is just like IDS evasion in the service based exploitation side of the house.

You have to make sure that your attack actually works. It's easy to bypass an IDS, but you

can just as easily end up with your attack bypassing the IDS, but not working at all.

With this in mind you can mix/match the IDS evasion tricks - it's just a matter of understanding the regex in use.

http://[site]/page.asp?id=2%20or%202%20in%20(/*IDS*/%73/*evasion*/%65/*is*/%6C/*easy*/%65/*just*/%63/*ask*/%74/*j0e*/%20%75/*to*/%73/*teach*/%65/*you*/%72/*how*/)%2D%2D

What is passed to the db http://[site]/page.asp?id=2 or 2 in (select user)-- in comments ("IDS evasion is easy just ask j0e to teach you how")



WAFs are surprisingly easy to detect?

Generally you just have to send 1 valid request, and one malicious request and diff the response.

Malicious tends to be any HTTP request that has a payload that contains things like:





How can you determine if the target host has deployed a WAF?

Curl

curl -i http://targetcompany.com/cmd.exe | grep "501 Method"

Netcat

\$ (echo "GET /cmd.exe HTTP/1.1"; echo "Host: targetcompany.com"; echo) | nc targetcompany.com | grep "501 Method Not Implemented"

If the server responds with error code "501 Method Not Implemented" then it is running mod_security.

Curl

curl -i http://www.targetcompany.com/%27

HTTP/1.1 999 No Hacking Server: WWW Server/1.1

WebKnight Application Firewall Alert

Your request triggered an alert! If you feel that you have received this page in error, please contact the administrator of this web site.

What is WebKnight?

AQTRONIX WebKnight is an application firewall for web servers and is released under the GNU General Public License. It is an ISAPI filter for securing web servers by blocking certain requests. If an alert is triggered WebKnight will take over and protect the web server.

For more information on WebKnight: http://www.aqtronix.com/WebKnight/

AQTRONIX WebKnight



How can you determine if the target host has deployed a WAF?

Curl

curl -i http://www.targetcompany.com/%27

Server: Apache

Location: http://www.targetcompany.com/error

Not Found

The requested URL /error was not found on this server.



How can you determine if the target host has deployed a WAF?

Gary O'Leary-Steele http://packetstormsecurity.org/web/unicode-fun.txt

[j0e@LinuxLaptop toolz]\$ ruby unicode-fun.rb Enter string to URL Unicode:<script>alert('XSS')</script> %u003c%uff53%uff43%uff52%uff49%uff50%uff54%u003e%uff41%uff4c%uff45%uff52%uff 54%uff08%u02b9%uff38%uff33%u02b9%uff09%u003c%u2215%uff53%uff43%uff52 %uff49%uff50%uff54%u003e

Curl

curl -i http://www.targetcompany.com/3c%73%63%72%69%70%74%3e%61%6c%65%72%74%28%27%58%53%53%27%29%3c%2f%73%63%72%69%70%74%3e

HTTP/1.1 404 Not Found

Date: Sat, 14 Mar 2009 19:13:10 GMT

Server: Apache



How can you determine if the target host has deployed a WAF?

Curl

curl -i http://www.targetcompany.com/3c%73%63%72%69%70%74%3e%61%6c%65%72%74%28%27%58%53%53%27%29%3c%2f%73%63%72%69%70%74%3e

HTTP/1.1 200 Condition Intercepted

Date: Sun, 15 Mar 2009 01:42:01 GMT

Server: Apache



Attacking Websites Through Tor

alias hide='su -c "/home/j0e/dumbscripts/hide.sh"'

\$ cat /home/j0e/dumbscripts/hide.sh #!/bin/bash

Startup privoxy / usr/sbin/privoxy / etc/privoxy/config

Start Tor /usr/bin/tor

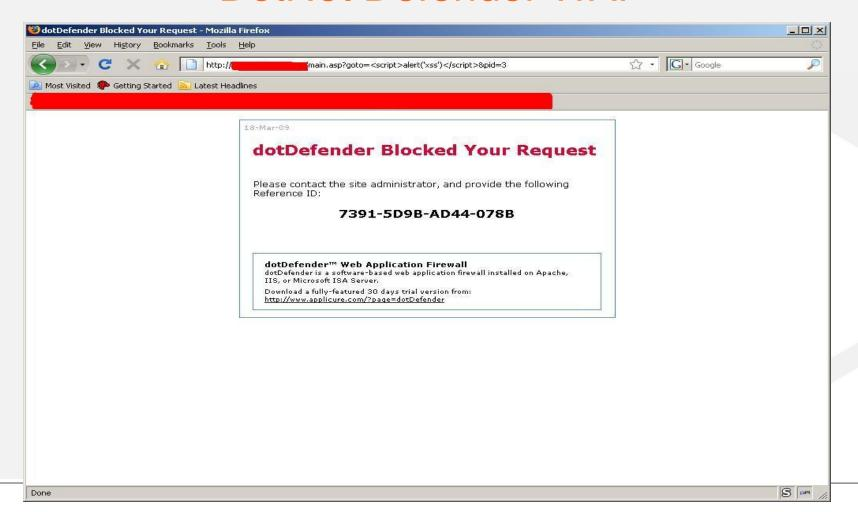
\$ hide

Firefox Tor Button

* https://addons.mozilla.org/en-US/firefox/addon/2275 Click on Firefox TOR button and have fun hacking

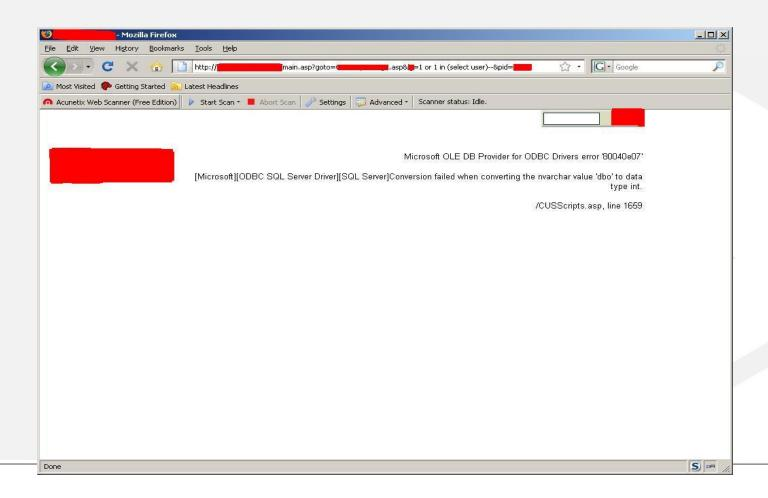


DotNet Defender WAF



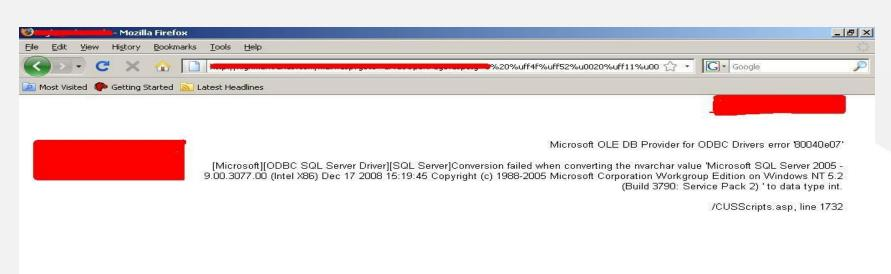


Bypassing DotNet Defender



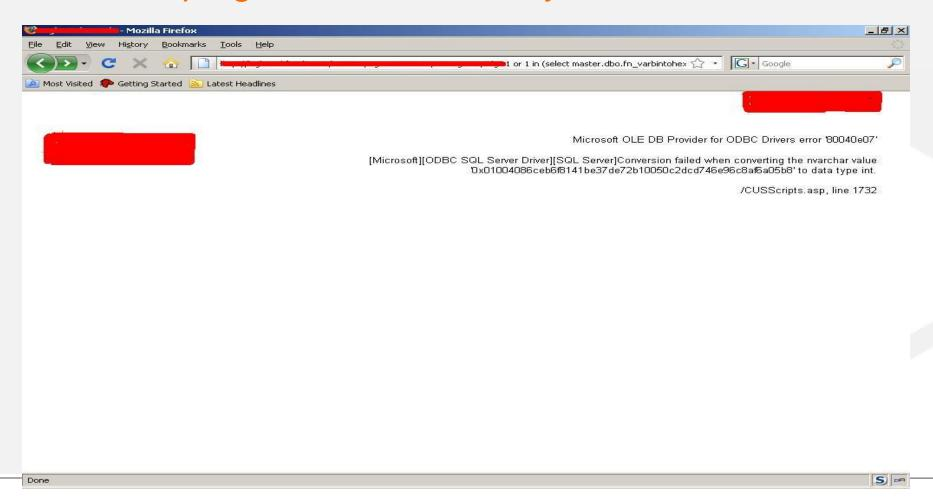


DotNet Defender





Dumping Admin PW – sorry DotNet Defender





Attacking Websites Through Tor

alias hide='su -c "/home/j0e/dumbscripts/hide.sh"'

\$ cat /home/j0e/dumbscripts/hide.sh #!/bin/bash

Startup privoxy / usr/sbin/privoxy / etc/privoxy/config

Start Tor /usr/bin/tor

\$ hide

Firefox Tor Button

* https://addons.mozilla.org/en-US/firefox/addon/2275 Click on Firefox TOR button and have fun hacking



Basic References

SQL Tutorials:

http://www.sql-tutorial.net/

SQL Injection Tutorials

http://www.securitydocs.com/library/3587

http://www.astalavista.com/index.php?section=docsys&cmd=details&id=42

SQL Injection Cheatsheets:

http://pentestmonkey.net/blog/mssql-sql-injection-cheat-sheet/

http://pentestmonkey.net/blog/mysql-sql-injection-cheat-sheet/



References For This Presentation

Lots, and lots of late nights with rum and coke at my side...

Paul Battista's ToorCon 9 Presentation

http://www.securityexperiment.com/se/documents/Overlooked%20SQL%20Injection%2020071021.pdf

Brad Warneck's GCIA Paper

http://www.giac.org/certified_professionals/practicals/gcia/1231.php



Download This Presentation

You can download this presentation at:

https://www.learnsecurityonline.com/Advanced_SQL_Injection.pdf

You can contact me at:

Email: joe@learnsecurityonline.com

LinkedIn: http://www.linkedin.com/in/joemccray